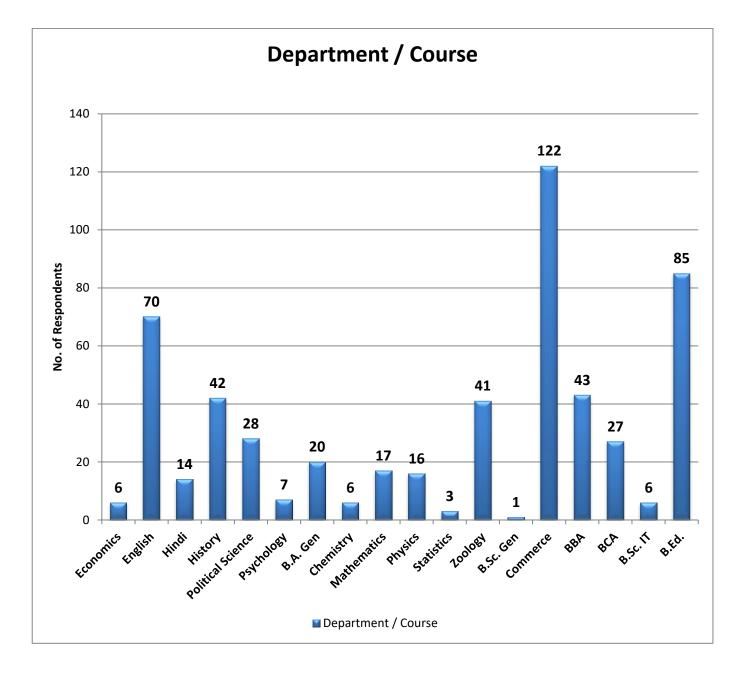
Jamshedpur Co-operative College, Jamshedpur

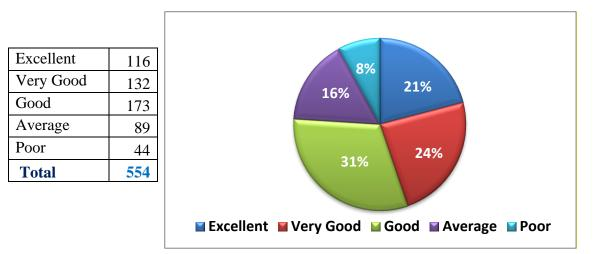
Student's Feedback on Necessary Infrastructure Facilities

Total Responses: 578

Department / Course	
Economics	6
English	70
Hindi	14
History	42
Political Science	28
Psychology	7
B.A. Gen	20
Chemistry	6
Mathematics	17
Physics	16
Statistics	3
Zoology	41
B.Sc. Gen	1
Commerce	122
BBA	43
BCA	27
B.Sc. IT	6
B.Ed.	85
Total	554



Quesionnaire Analysis Report



1. Class rooms (cleanliness and numbers)

2. Laboratory facilities (chemicals & equipment)



3. College Library	y (availability	of books	& timing)

114
129
177
89
45
554

Excellent

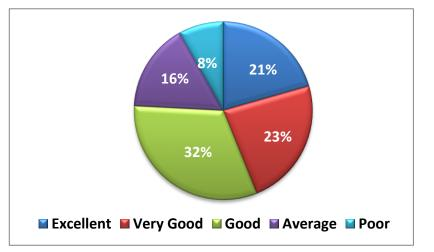
Good

Poor

Total

Average

Very Good

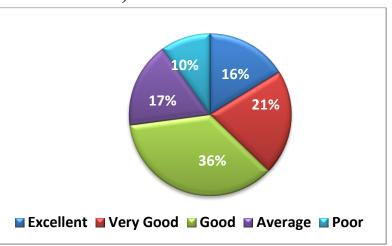


Excellent 103 14% Very Good 19% 124 Good 149 Average 101 22% 18% Poor 77 Total 554 27% ■ Excellent ■ Very Good ■ Good ■ Average ■ Poor

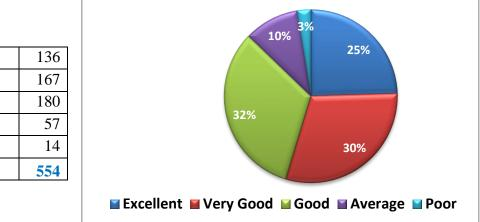
4. Internet facilities (accessibility of Wi-Fi)

5. Computer Laboratory (no. of computers/ connectivity/ anti-Virus)

90
116
198
95
55
554

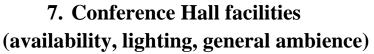


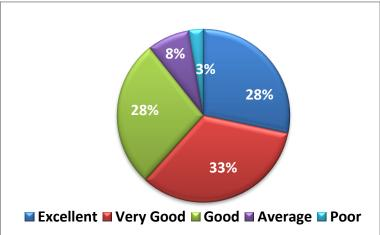
6. Status of updation of College Website



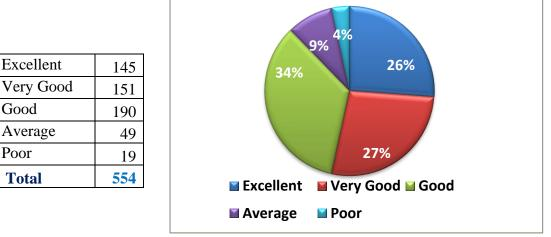
Excellent	136
Very Good	167
Good	180
Average	57
Poor	14
Total	554

Excellent	157
Very Good	185
Good	153
Average	44
Poor	15
Total	554





8. Infrastructure for cultural activities



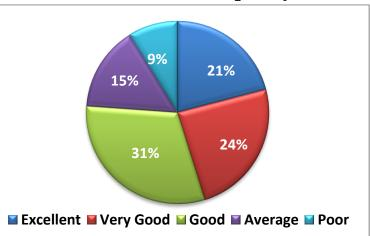
9. Girls Common Room facilities

108
116
198
85
47
554

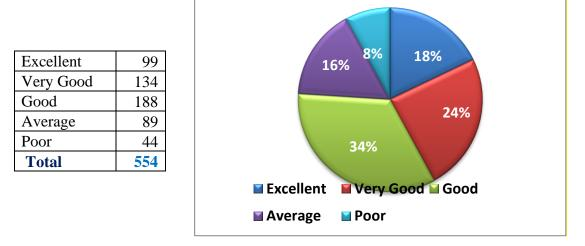


10. Drinking water facilities (cleanliness/quality)

120
128
168
87
51
554



11. Maintenance and Cleanliness of College



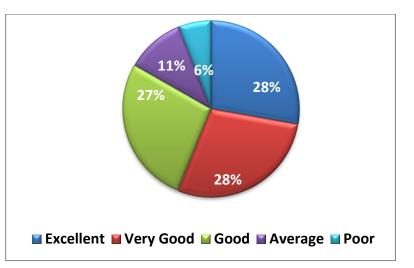
12. Canteen Facilities (cleanliness , food price, timing, sitting arrangement)

Excellent	125
Very Good	148
Good	174
Average	71
Poor	36
Total	554



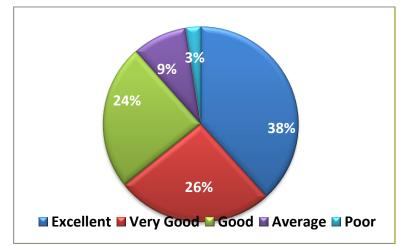
13. Facilities for games and sports (space, time)

Excellent	154
Very Good	157
Good	150
Average	60
Poor	33
Total	554



14. Greenery in the College Campus

212
144
134
50
14
554



Feedback Analysis:

- More than 75% students are satisfied with Class room's cleanliness and number of classrooms, Laboratory facilities and College Library.
- Approx. 60% students are satisfied by internet facilities.
- 72% students are satisfied with computer laboratory.
- More than 85% students are satisfied with the college website.
- With respect to conference hall, infrastructure for extra cultural activities, more than 85% students are satisfied.
- 75% studnets are satisfied with the overall maintenance and cleanliness of the college.
- Rated as excellent for canteen only 31 %, 28% for games and sports and 38% is for greenery. (Major concern is 'Excellent' rated less than 50 %)